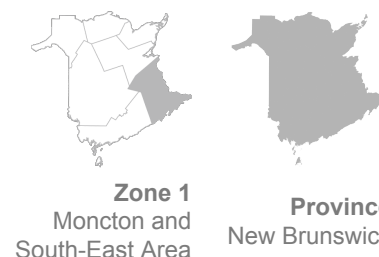


HOSPITAL ACUTE CARE SURVEY

Communication during the hospital stay



Communication

With doctors

Had a good communication with doctors, always % 2023	82.1	79.5
Doctors treated them with courtesy and respect, always % 2023	88.2	86.4
Doctors listened to them carefully, always % 2023	80.7	77.6
Doctors explained things in a way they could understand, always % 2023	77.5	74.4

With nurses

Had a good communication with nurses, always % 2023	72.5	72.6
Nurses treated them with courtesy and respect, always % 2023	81.1	80.3

	Zone 1 Moncton and South-East Area	Province New Brunswick
Nurses listened carefully, always % 2023	68.6	68.4
Nurses explained things in a way they could understand, always % 2023	67.9	69.2

About new medications

Received explanations about new medications, always % 2023	54.0	54.8
Hospital staff told them what their new medication was for, always % 2023	68.3	68.8
Hospital staff described possible side effects in a way they could understand, always % 2023	39.7	40.8

Involvement in decision making

Was involved in decision making and treatment options, always % 2023	66.8	66.1
Was involved in decisions about their care and treatment, always % 2023	61.5	61.8
Family or friends were involved in decisions about their care and treatment, always % 2023	72.1	70.4
Hospital staff took their preferences into account when deciding their health care needs would be after discharge, strongly agree % 2023	37.0	38.6

Coordination of care

Benefited from an internal coordination of care, always % 2023	57.2	57.6
Felt there was a good communication between hospital staff, always % 2023	58.2	58.5

	Zone 1 Moncton and South-East Area	Province New Brunswick
Hospital staff seemed informed and up-to-date about their care, always % 2023	56.2	56.7
Tests and procedures were done when they were told they would be done, always % 2023	72.4	70.7

Language of service

Prefers to receive hospital services in English % 2023	68.3	75.1
... Received services in English, always % 2023	91.1	95.2
Prefers to received hospital services in French % 2023	17.2	16.4
... Received services in French, always % 2023	74.1	70.5
Received services in their preferred language (English or French), always % 2023	86.2	89.6
Preferred language properly identified when they arrived at the hospital % 2023	96.4	96.7

About this Table

Content and description

Data about the experience patients reported when communicating with doctors, nurses and other staff during their hospital stay in a New Brunswick hospital. The indicators measure acute care patients' reported experience regarding their communication with doctors, nurses and about new medications, their involvement in decision making and coordination of care and regarding the language of service.

Why is it important?



By better understanding the experience of citizens with New Brunswick hospitals, we can better assess the quality of services. This also encourages health system stakeholders to create performance targets based on care experience survey indicators.

Availability of the data

The information in this data table is available for New Brunswick in general, by the seven New Brunswick health

zones, the two Regional Health Authorities, by hospital (medium and large hospitals), by type of care received, as well as by demographic groups. More information is available on our [Hospital Acute Care Survey page](#).

Caption

- n/a = Not applicable / not available
- S = Data suppressed due to confidentiality requirements and/or small sample size
-  Above-average performance
-  Below-average performance